

THANK YOU!

Thank you so much for downloading this resource! I love creating activities that INSPIRE a love of learning, and it is my sincere hope that this resource does exactly that! If you don't want to miss out on product updates, free resources and other inspiring classroom tips and ideas, just click the links below and you can follow along. Comments or questions? Please email me at InspiredElementary@gmail.com.

PINTEREST TPT FACEBOOK BLOG.



Terms of Use

© Copyright Erin Lane. All rights reserved. Permission is granted to the purchaser/licensee of this document the right to reproduce the pages specifically for student or teacher use for **ONE CLASSROOM ONLY.** Duplication for multiple classrooms, an entire school, or entire district or for commercial purposes is strictly prohibited. Copying any part of this product and placing it on the internet/intranet in any form (including personal/classroom website) is also strictly prohibited and a violation of the Digital Millennium Copyright Act (DMCA). Thank you for respecting my hard work.

About Listen and Color:

Listen and Color is a FUN, interactive way for students to practice their listening skills! This activity can easily be used as an assessment, too. Included in all of my Listen and Color activities are recording sheets (monthly/yearly) to help you keep track of students' progress.

I use Listen and Color as a transition activity, usually between ELA and math, or after lunch. Students look forward to challenging themselves to see if they can listen 100% accurately!


SAVE BIG AND GET THE BUNDLE FOR 50% OFF!



Teacher Directions

- 1. Copy one "Listen and Color" picture page per student.
- 2. Have students get out a box of crayons/markers (red, orange, yellow, green, blue, purple, pink, brown, black, gray).
- 3. Use the "Directions" page and read off one direction at a time (I start off the year reading each one twice. Then, by November I only say it once). You can choose from the "Single-Step Directions" for beginners, or the "Multi-Step Directions" for intermediate kiddos.
- 4. When the activity is finished, display the "Color Key" on the LCD projector so students can assess how well they followed directions. Or, you can collect this and grade it as a listening skills assessment (each one is out of 10 to make grading easy).

*For each Color Key, I have included a blank copy in case you want to color in your own for display.





Single-Step Directions:

Multi-Step Directions:

		Outline the path on the ground brown.		Outline the path brown and then lightly shade it in brown (do not shade over the leaves).
		Draw red stripes on the girl's scarf.		Draw red stripes on the girl's scarf and color in the boy's scarf blue.
F a		Add a red leaf falling out of the wheelbarrow.		Color two leaves in the wheelbarrow red, two leaves orange and one leaf yellow.
I I		Color three leaves in the wheelbarrow red.		Draw a red leaf falling out of the wheelbarrow. Then, outline the wheelbarrow brown.
L e		Color one leaf in the wheelbarrow orange.		Color the rake gray. Then, color two leaves from the leaf pile orange.
		Color one leaf in the wheelbarrow yellow.		Color one leaf from the leaf pile red and then color in the rest brown.
đ V		Put a brown X on the pile of leaves on		Outline the girl's pants red and outline the boy's pants blue.
8		the ground.		Color the girl's shoes yellow and color the boy's shoes orange.
S		Color the rake gray. Outline the girl's shirt yellow.		Outline the boy's hair brown and outline the girl's hair yellow.
				Circle the leaf pile with purple and then put a pink X on the wheelbarrow/
		Color the boy's scarf blue.		On the wheelpartow

© Erin Lane. www.InspiredElementary.com





Listen & Color Record Sheet - October

Name	Pumpkin Patch	Trick or Treat	Fall Leaves	Candy, Candy,
				Candy! 5
				ach
				eo –
				YIII,
Name			chid	
		×	s mo.	
		cheer		
		rd		
	Rec			
	this.			
No				
OLE				
CAMP				
3,				

YOU MIGHT ALSO LIKE ...

CLASSROOM "MUSI-HAVES"











Language Arts & Math



